

BATHSELECT SÉNART BRUSHED NICKEL WALL MOUNT THERMOSTATIC MIXER SHOWER SET SPECS



Specifications

Function Type: Bathroom Thermostatic

Shower Set

Style: Contemporary

Shower Head Feature: Rotatable Rainfall Shower Head Installation Type: Wall

Mount

Number of Handles: Triple Handle

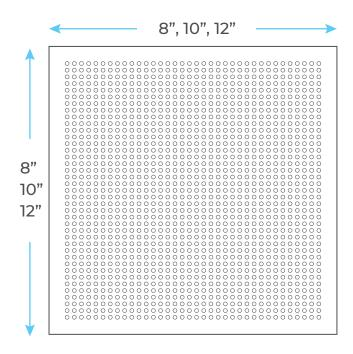
Connection: G1/2 Standard

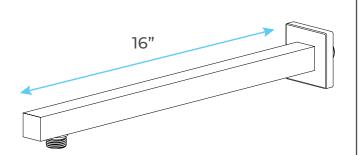
Concealed Mixer valve: Thermostatic

Hose Length: 1.5m

Hose Material: Stainless Steel

Shower Head Size:



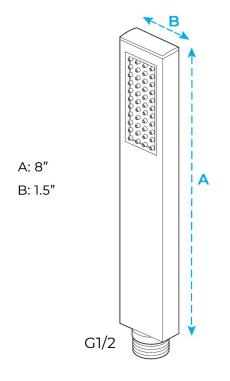


Flow Rate 2.5 GPM / 9.5 LPM (rain Shower);



BathSelect

Hand Shower Size:



The minimum required water pressure is 0.05 MPa (0.5 bar). Flow rate 2.5 GPM (9.5 LPM).

Mixer Connection:

